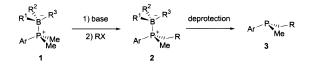
Synthesis of Diastereomerically Pure Monoisopinocampheylcyanoborane Adducts of Phosphines. Direct Evidence of an S_N2 Substitution at a Boron Atom

Patrick Vedrenne,[†] Valérie Le Guen,[†] Loïc Toupet,[‡] Thierry Le Gall,*,[†] and Charles Mioskowski*,[†],

Département de Biologie Cellulaire et Moléculaire CEA-Saclay, Service des Molécules Marquées, Bât. 547 F-91191 Gif-sur-Yvette Cedex, France Groupe Matière Condensée et Matériaux, UMR CNRS 6626 Bât. 11 A, Université de Rennes 1, Campus de Beaulieu F-35042 Rennes Cedex, France Laboratoire de Synthèse Bio-Organique associé au CNRS Faculté de Pharmacie, Université Louis Pasteur 74 route du Rhin, BP 24, F-67401 Illkirch, France

Received October 9, 1998

The synthesis of enantiomerically pure phosphines and diphosphines, in particular those having a chiral phosphorus atom,¹ is currently the subject of great interest, since these compounds find application as ligands in catalytic asymmetric reactions. Several methods for their synthesis involve the use of borane adducts of phosphorus compounds, in which the borane moiety serves mainly as a protecting group.² We reasoned that a chiral organoborane bound to an achiral phosphine could, at the same time, deliver an asymmetric induction in stereoselective processes, such as the selective formation of product 2 from complex 1, which would serve as precursor to an enantiomerically enriched phosphine 3.



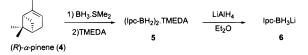
However, to the best of our knowledge, no synthesis of an enantiomerically pure phosphorus compound containing a phosphorus-boron bond and a chiral boron atom has been reported. In this communication are described the first examples of such compounds. We also report experiments that provide direct evidence of an S_N2 substitution at a boron atom.

Since the preparation of enantiomerically pure complex 5 is well established,³ we chose (1R)-(+)- α -pinene as the chiral source in the synthesis of compounds 10 and 11 (Scheme 1). Lithium

(1) (a) Pietrusiewicz, K. M.; Zablocka, M. Chem. Rev. 1994, 94, 1375-1411. (b) Kolodiazhnyi, O. I. Tetrahedron: Asymmetry 1998, 9, 1279-1332.

 (a) Imamoto, T.; Kusumoto, T.; Suzuki, N.; Sato, K. J. Am. Chem. Soc. 1985, 107, 5301–5303. (b) Imamoto, T.; Oshiki, T.; Onozawa, T.; Kusumoto, T.; Sato, K. J. Am. Chem. Soc. 1990, 112, 5244–5252. (c) Oshiki, T.; Imamoto, T. Bull. Chem. Soc. Jpn. 1990, 63, 3719–3721. (d) Oshiki, T.; Hikosaka, T.; Imamoto, T. Tetrahedron Lett. 1991, 32, 3371–3374. (e) R.; Genêt, J.-P.; Halut-Desportes, S. J. Chem. Soc., Chem. Commun. 1993, 531–533. (i) Kaloun, E. B.; Merdès, R.; Genêt, J.-P.; Uziel, J.; Jugé, S. J. Organomet. Chem. **1997**, 529, 455–463. (j) Ramsden, J. A.; Brown, J. M.; Hursthouse, M. B.; Karalulov, A. I. Tetrahedron: Asymmetry 1994, 5, 2033 2044. (k) Muci, A. R.; Campos, K. R.; Evans, D. A. J. Am. Chem. Soc. 1995, 117, 9075-9076. (l) Nettekoven, U.; Widhalm, M.; Kamer, P. C. J.; van Leeuwen, P. W. N. M. Tetrahedron: Asymmetry 1997, 8, 3185-3188. (m) Stoop, R. M.; Mezzetti, A.; Spindler, F. Organometallics 1998, 17, 668-675. (n) Wolfe, B.; Livinghouse, T. J. Am. Chem. Soc. 1998, 120, 5116-5117

Scheme 1



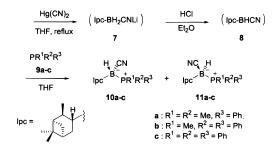


Table 1. Synthesis of Phosphine Adducts of Monoisopinocampheylcyanoborane

phosphine	time (days)	yield ^a (%)	10/11 ratio ^b
9a	3	70	50/50
9b	3	62	65/35
9c	5	39	$> 98/2^{c}$

^a Overall yield from (IpcBH₂)₂•TMEDA. ^b Determined by HPLC of the purified product. ^c Only one diastereomer observed in ¹H and ¹³C NMR spectroscopy.

monoisopinocampheylborohydride ($\mathbf{6}$), prepared from $\mathbf{5}$,⁴ reacted with mercuric cyanide in THF at reflux to afford 7.5 Treatment of 7 with HCl in diethyl ether yielded monoisopinocampheylcyanoborane (8), which was directly converted in the presence of phosphines 9a-c to the corresponding adducts. Two diastereomers, (R_B) -10 and (S_B) -11, were produced at this stage. The ratio of these adducts depended strongly on the substitution pattern of the phosphine (Table 1).

Mixtures were obtained from dimethylphenylphosphine (9a) and diphenylmethylphosphine (9b), while a single compound, 10c, was isolated from triphenylphosphine (9c). Pure diastereomer 10a was isolated by recrystallization (4/1 hexane/CH₂Cl₂), while pure 10b was obtained by stirring the mixture of 10b and 11b in THF at room temperature for 10 days. The structures of 10a⁶ and 10c⁷ were determined by single-crystal X-ray analyses, allowing the attribution of the R configuration to the boron atom in both compounds. The conversion of 10c to 10b (Li, THF, 4 h, room temperature, then MeI; 43%)⁸ permitted identification of **10b** as the major adduct from 9b.

Thus, this method allowed us to prepare selectively several enantio- and diastereomerically pure monoisopinocampheylcyanoborane adducts having the R configuration at the boron atom. To obtain selectively the (S_B) -epimers, nucleophilic substitution

(3) (a) Brown, H. C.; Mandal, A. K.; Yoon, N. M.; Singaram, B.; Schwier, J. R.; Jadhav, P. K. J. Org. Chem. 1982, 47, 5069-5074. (b) Pelter, A.; Smith,

K.; Brown, H. C. Borane Reagents; Academic Press: London, 1988; p 424. (4) Brown, H. C.; Singaram, B.; Cole, T. E. J. Am. Chem. Soc. 1985, 107, 460 - 464

(6) **10a** crystal data: $C_{19}H_{29}BNP$; space group $P2_{12}L_{21}$; orthorhombic; a = 8.445(3) Å, b = 11.622(2) Å, c = 19.465(4) Å, V = 1911(1) Å³, Z = 4; final *R* indices $[I > 2.0\sigma(I)]$ $R_1 = 0.035$, $wR_2 = 0.033$ for 1569 absorptioncorrected reflections.

(7) **10c** crystal data: $C_{29}H_{33}BNP$; space group $P2_1$; monoclinic; a = 9.844-(2) Å, b = 14.396(3) Å, c = 9.842(2) Å, $\beta = 114.22(6)^{\circ}$, V = 1272(1) Å³, Z = 2; final *R* indices $[I > 2.0\sigma(I)]$ $R_1 = 0.039$, $wR_2 = 0.037$ for 2284 absorption-corrected reflections.

(8) Gourdel, Y.; Ghanimi, A.; Pellon, P.; Le Corre, M. Tetrahedron Lett. **1993**, 34, 1011-1012.

 $^{^{\}dagger}$ CEA-Saclay. ‡ Université de Rennes 1. Author to be contacted regarding X-ray determinations.

[§] Université Louis Pasteur.

^{(5) (}a) Emri, J.; Györi, B. J. Chem. Soc., Chem. Commun. **1983**, 1303– 1304. (b) Mills, W. J.; Sutton, C. H.; Libby, E.; Todd, L. J. Inorg. Chem. **1990**, 29, 302–308. (c) Mills, W. J.; Sutton, C. H.; Baize, M. W.; Todd, L. J. Inorg. Chem. **1991**, 30, 1046–1052.

Table 2. Substitution of 10c by Dimethylphenylphosphine (9a)

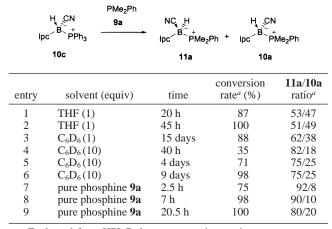


Table 3. Diastereoselective Alkylation of Adduct 10a

H_B_+ Ph pc P P	2 h, -78° 2) electrop	1) s-BuLi, THF 2 h, -78°C 2) electrophile 30 min, -78°C		$H_{a} \subseteq N$ $H_{a} = F_{a} + Ph$ R $12 + 12'$ diastereomers)	
Electrophile	R	Products	Yield of	De	
			12 + 1 2' (%)	(%)	
CH ₃ I	CH ₃	12a, 12'a	85	49 ^{<i>a</i>}	
PhCH ₂ Br	PhCH ₂	12b, 12'b	77	60 ^b	
MeO OMe	MeO OMe	12c, 12'c	92	51 ^c	
Ph ₂ CO	Ph ₂ (HO)C	12d, 12'd	84	74 ^a	

^a Evaluated from HPLC chromatogram integration.

of the (R_B)-adduct of one phosphine by other phosphines was then considered. Kinetic studies on the substitution of Lewis base adducts of boron derivatives⁹ suggest that both S_N 1-B and S_N 2-B pathways may be involved in such processes. However, only achiral or racemic chiral adducts were used in these works, so that the S_N 2 mechanism, when assumed, could not be proven by simply establishing that a Walden inversion had happened.¹⁰ The reactions of the triphenylphosphine adduct **10c** with **9a** under various conditions are summarized in the Table 2.

The reaction in THF (entries 1, 2) using 1 equiv of phosphine was complete after 45 h, according to HPLC monitoring, but nearly equimolar amounts of epimers were obtained. This outcome was attributed to an S_N 1-B process. In deuterated benzene, a less dissociative solvent, the substitution with 1 equiv of **9a** (entry 3) was very sluggish; it was possible to accelerate it a little using 10 equiv of nucleophile (entries 4–6). The final diastereomer ratio **11a/10a** was 75/25 in that case. The occurrence of both mechanisms may account for this result in C₆D₆.

The reaction in pure **9a** proceeded much faster, being complete after 20.5 h (entries 7–9). More importantly, a high **11a/10a** ratio was observed after 2.5 h, and it was still 90/10 after 7 h, when 98% of the starting material had been converted.¹¹ Since the major isomer **11a** has an *S*-configuration at the boron atom, and since it was obtained from (R_B)-**10c**, it clearly resulted from an S_N2-type substitution at the boron atom. The ratio decreased to 80/20 after 20.5 h, probably because of an equilibration due to the excess of phosphine.

The reaction of **10c** with **9b** was then studied under similar conditions. In all cases, the equilibration of the adducts proceeded rapidly, favoring the epimer (R_B)-**10b**; for example, in pure phosphine, the ratio **11b**/**10b** changed from 78/22 after 3 h (45%)

^{*a*} Determined from the amounts of diastereomers after separation by chromatography. ^{*b*} Determined by ¹H NMR spectroscopy in the presence of Eu(FOD)₃. ^{*c*} Determined by HPLC of the purified product. conversion) to 49/51 after 1 day (91% conversion) and to 26/74 after 2 days (100% conversion).

To evaluate the synthetic potential of the substitution at boron atom, **11a** was prepared from **10c** (pure **9a**, 7 h, 59% after purification by HPLC).

Preliminary results on the alkylation of **10a** are reported in Table 3. Compound **10a** in THF was treated with *s*-BuLi at -78 °C. Then, after 2 h, the electrophile was added, and stirring was continued for 30 min at -78 °C.

The adducts 12 (major isomer) and 12' were all stable and purified by column chromatography. In several cases, the diastereomers were separated. The best diastereomeric excess was observed in the reaction of benzophenone (74%). These results show that the monoisopinocampheylcyanoborane moiety acts as a good chiral auxiliary.

Adduct **12a** was converted, in two steps (treatment with DABCO, followed by oxidation of the resulting phosphine with hydrogen peroxide), to the known (*R*)-ethylmethylphenylphosphine oxide.¹² Therefore, **12a** has the *S*-configuration at the P atom. Some racemization occurred during the removal of the chiral auxiliary with DABCO in THF at reflux, but not when the reaction was performed at 40 °C. In this case, the phosphine was converted to the corresponding borane adduct, which was enantiomerically pure (ee > 99.5%, chiral-phase HPLC).

In conclusion, we have prepared enantiomerically pure phosphorus compounds containing a phosphorus—boron bond and a chiral boron atom, and showed that the substitution of **10c** with dimethylphenylphosphine proceeded with Walden inversion, thus providing direct evidence of an $S_N 2$ substitution at the boron atom. Chiral induction was observed in the alkylation of **10a** with several electrophiles. Conversion to an enantiomerically pure phosphine was performed from a purified diastereomeric adduct.

Acknowledgment. We gratefully thank Mr. A. Valleix for performing chiral-phase HPLC.

Supporting Information Available: Experimental procedures and characterization data for new compounds; X-ray structure determination and crystal data for **10a** and **10c** (PDF). See any current masthead page for Web access instructions.

JA983566K

^{(9) (}a) Cowley, A. H.; Mills, J. L. J. Am. Chem. Soc. 1969, 91, 2911–2915. (b) Budde, W. L.; Hawthorne, M. F. J. Am. Chem. Soc. 1971, 93, 3147–3150. (c) Walmsley, D. E.; Budde, W. L.; Hawthorne, M. F. J. Am. Chem. Soc. 1971, 93, 3150–3155. (d) Lalor, F. J.; Paxson, T.; Hawthorne, M. F. J. Am. Chem. Soc. 1971, 93, 3156–3160. (e) Müller, E.; Bürgi, H.-B. Helv. Chim. Acta 1987, 70, 499–510. (f) Toyota, S.; Oki, M. Bull. Chem. Soc. Jpn. 1990, 63, 1168–1173. (g) Toyota, S.; Futawaka, T.; Ikeda, H.; Oki, M. J. Chem. Soc., Chem. Commun. 1995, 2499–2500. (h) DiMare, M. J. Org. Chem. 1996, 61, 8378–8385.

⁽¹⁰⁾ Previous studies in our laboratory had shown that the treatment of an enantiomerically pure alkylcyanoborane—amine adduct (of unknown absolute configuration) with an excess of a second amine led to a nonracemic adduct of the second amine: Charoy, L. Ph.D. Thesis, Université de Paris VI, 1995.

⁽¹¹⁾ It was checked by HPLC that complexation of monoisopinocampheylcyanoborane (8) with pure 9a afforded initially an equimolar mixture of epimers 10a and 11a.

⁽¹²⁾ Korpiun, O.; Lewis, R. A.; Chickos, J.; Mislow, K. J. Am. Chem. Soc. 1968, 90, 4842-4846.